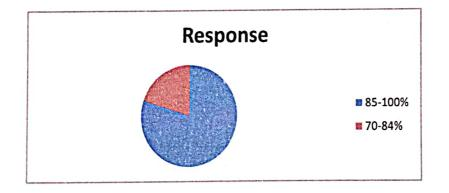
Student Satisfactory Survey Analysis

The student satisfaction survey regarding teaching learning process was carried out by IQAC cell of the college. A questionnaire was given to students. The responses received from students were analyzed and that analysis is presented below:

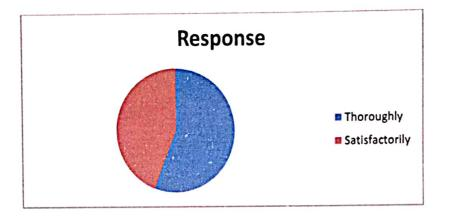
- 1. How much of the syllabus was covered in the class?
 - 4-85 to 100%
 - 3 70 to 84%
 - 2 55 to 69%
 - 1-30 to 54%
 - 0-Below 30%

Response	Frequency	percentage
85 to 100%	60	80%
70 to 84%	15	20%
Total	75	100%



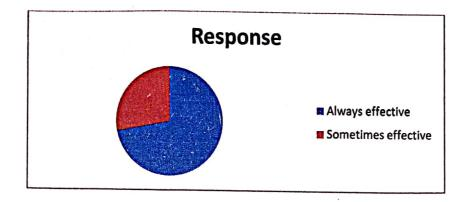
- 2. How well did the teachers prepare for the classes?
 - 4 Thoroughly
 - 3 Satisfactorily
 - 2 Poorly
 - 1 Indifferently
 - 0 Won't teach at all

Response	Frequency	percentage
Thoroughly	42	56
Satisfactorily	33	44
Total	75	100



- 3. How well were the teachers able to communicate?
 - 4 Always effective
 - 3 Sometimes effective
 - 2 Just satisfactorily
 - 1- Generally ineffective
 - 0- Very poor communication

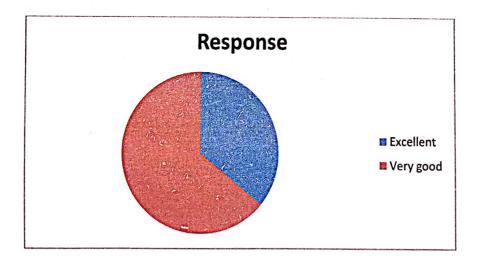
Response	Frequency	percentage
Always effective	54	72
Sometimes effective	21	28
Total	75	100



4. The teacher's approach to teaching can best be described as

- 4– Excellent
- 3 Very good
- 2 Good
- 1 Fair
- 0– Poor

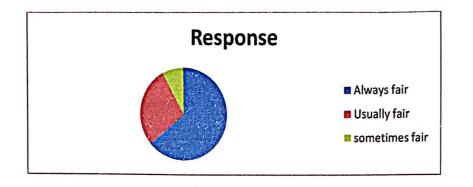
Response	Frequency	percentage
Excellent	27	36
Very good	48	64
Total	75	100



- 5. Fairness of the internal evaluation process by the teachers.
 - 4 Always fair
 - 3 Usually fair
 - 2 Sometimes unfair
 - 1 Usually unfair

0– Unfair

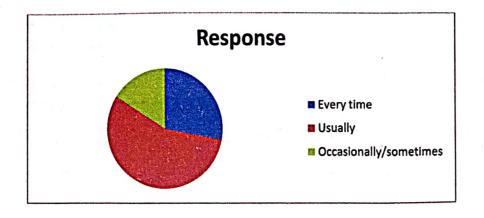
Response	Frequency	percentage
Always fair	48	64
Usually fair	21	28
Sometimes unfair	6	8
total	75	100



6. Was your performance in assignments discussed with you?

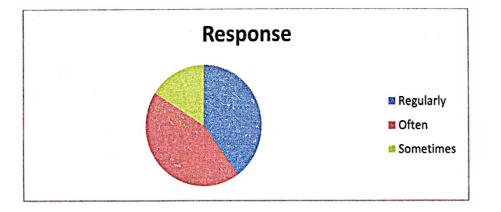
- 4 Every time
- 3 Usually
- 2 Occasionally/Sometimes
- 1 Rarely
- 0- Never

Response	Frequency	percentage
Every time	21	28
Usually	42	56
Occasionally/Sometimes	12	16
Total	75	100



- 7. The institute takes active interest in promoting internship, student exchange, field visits opportunities for students.
 - 4 Regularly
 - 3 Often
 - 2 Sometimes
 - 1 Rarely
 - 0- Never

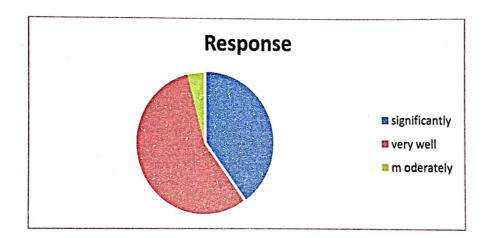
Response	Frequency	percentage
Regularly	30	40
Often	33	44
Sometimes	12	16
Total	75	100



8. The teaching and mentoring process in your institution facilitates you in cognitive, social and emotional growth.

- 4 Significantly
- 3 Very well
- 2 Moderately
- 1 Marginally
- 0- Not at all

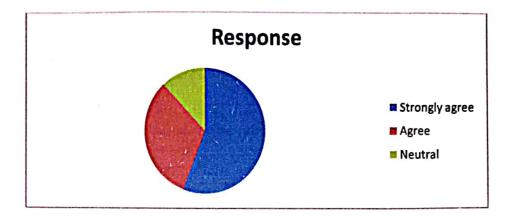
Response	Frequency	percentage
Significantly	30	40
Very well	42	56
Moderately	3	4
Total	75	100



- 9. The institution provides multiple opportunities to learn and grow.
 - 4 Strongly agree
 - 3 Agree
 - 2 Neutral
 - 1 Disagree

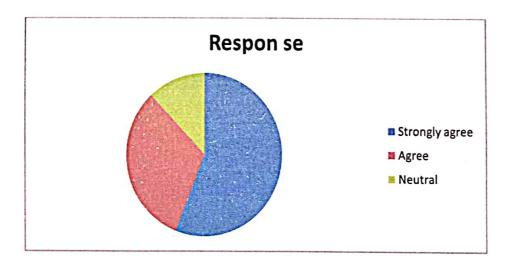
0- Strongly disagree

Response	Frequency	percentage
Strongly agree	42	56
Agree	24	32
Neutral	9	12
Total	75	100



- 10. Teachers inform you about your expected competencies, course outcomes and programme outcomes
 - 4 Strongly agree
 - 3 Agree
 - 2 Neutral
 - 1 Disagree
 - 0- Strongly disagree

Response	Frequency	percentage
Strongly agree	42	56
Agree	24	32
Neutral	9	12
Total	75	100



11. Your mentor does a necessary follow-up with an assigned task to you.

Page 7 of 15

4 – Every time

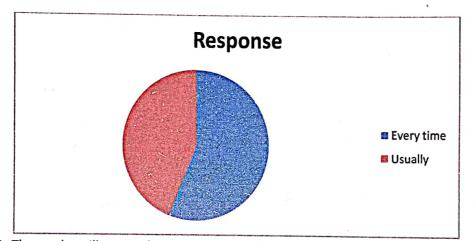
3 - Usually

2 - Occasionally/Sometimes

1 – Rarely

0 – I don't have a mentor

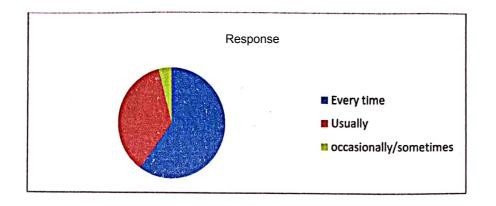
Response	Frequency	percentage
Every time	42	56
Usually	33	44
Total	75	100



12. The teachers illustrate the concepts through examples and applications.

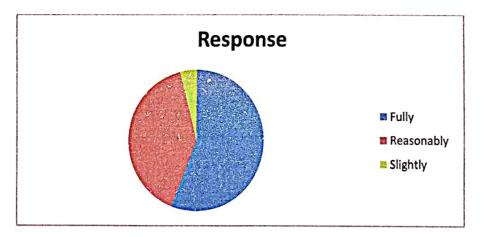
- 4 Every time
- 3 Usually
- 2 Occasionally/ sometimes
- 1– Rarely
- 0 Never

Response	Frequency	percentage
Every time	45	60
Usually	27	36
Occasionally/ sometimes	3	4
Total	75	100



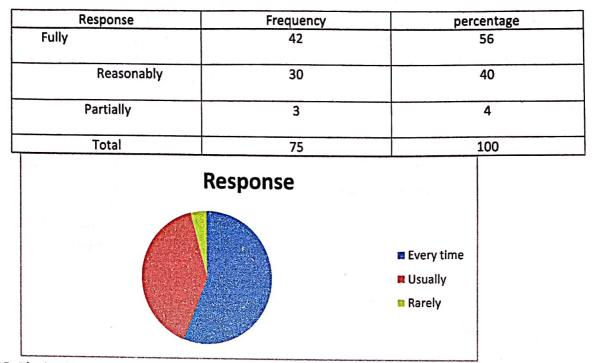
- 13. The teachers identify your strengths and encourage you with providing right level of challenges.
 - 4 Fully
 - 3 Reasonably
 - 2 Partially
 - 1 Slightly
 - 0- Unable to

Response	Frequency	percentage
Fully	42	56
Reasonably	30	40
Partially	3	4
Total	75	100



- 14. Teachers are able to identify your weaknesses and help you to overcome them.
 - 4 Every time
 - 3 Usually
 - 2 Occasionally/Sometimes

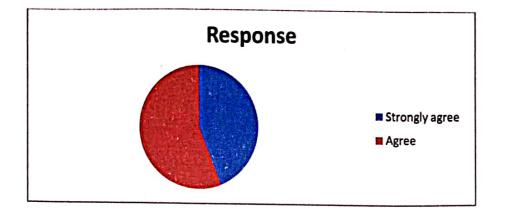
- 1 Rarely
- 0 Never



15. The institution makes effort to engage students in the monitoring, review and continuous quality improvement of the teaching learning process.

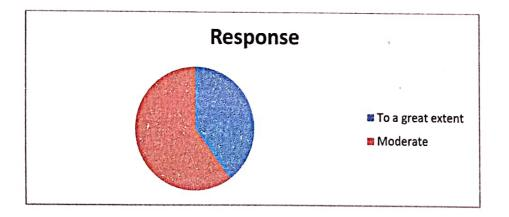
- 4 Strongly agree
- 3 Agree
- 2 Neutral
- 1 Disagree
- 0 Strongly disagree

Response	Frequency	percentage
Strongly agree	33	44
Agree	42	56
Total	75	100



- 16. The institute/ teachers use student centric methods, such as experiential learning, participative learning and problem solving methodologies for enhancing learning experiences.
 - 4 To a great extent
 - 3 Moderate
 - 2 Some what
 - 1 Very little
 - 0 Not at all

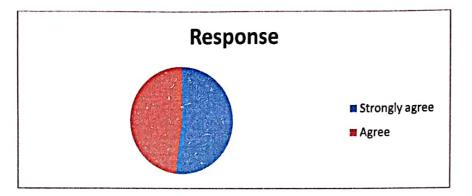
Response	Frequency	percentage
To a great extent	30	40
Moderate	45	60
Total	75	100



- 17. Teachers encourage you to participate in extracurricular activities.
 - 4 Strongly agree
 - 3 Agree

- 2– Neutral
- 1 Disagree
- 0 Strongly disagree

Response	Frequency	percentage
Strongly agree	39	52
Agree	36	48
Total	75	100

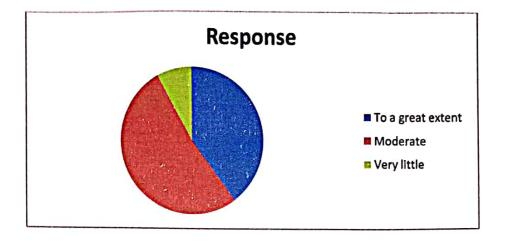


- 18. Efforts are made by the institute/ teachers to inculcate soft skills, life skills and employability skills to make you ready for the world of work.
 - 4 To a great extent

3 – Moderate

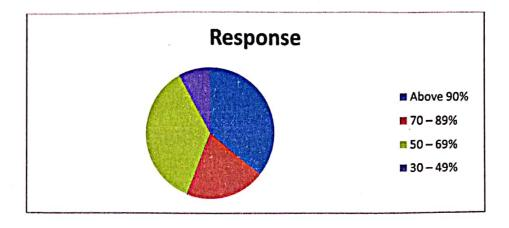
- 2 Some what
- 1 Very little
- 0 Not at all

Response	Frequency	percentage
To a great extent	30	40
Moderate	39	52
Some what	6	8
Total	75	100



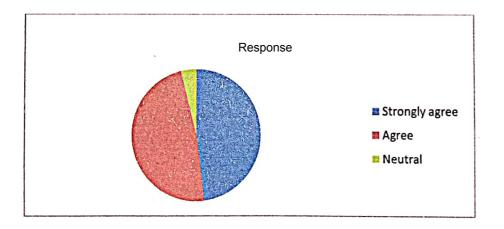
- 19. What percentage of teachers use ICT tools such as LCD projector, Multimedia, etc. while teaching.
 - 4 Above 90%
 - 3 70 89%
 - 2-50-69%
 - 1-30-49%
 - 0 Below 29%

Response	Frequency	percentage
Above 90%	27	36
70 – 89%	15	20
50 - 69%	27	36
30 – 49%	6	8
Total	75	100



- 20. The overall quality of teaching-learning process in your institute is very good.
 - 4 Strongly agree
 - 3 Agree
 - 2 Neutral
 - 1 Disagree
 - 0 Strongly disagree

Response	Frequency	percentage
Strongly agree	36	48
Agree	36	48
Neutral	3	4
Total	75	100



- 21. Give three observation / suggestions to improve the overall teaching learning experience in your institution.
 - 1. The more emphasis must be given to the practical training of students.

- 2. Use of ICT Tools must be enhanced.
- 3. Activities related to soft skills, life skills and employability skills must be inculcated

Non Principal Khalsa College Garhdiwala (Hsp.)-6